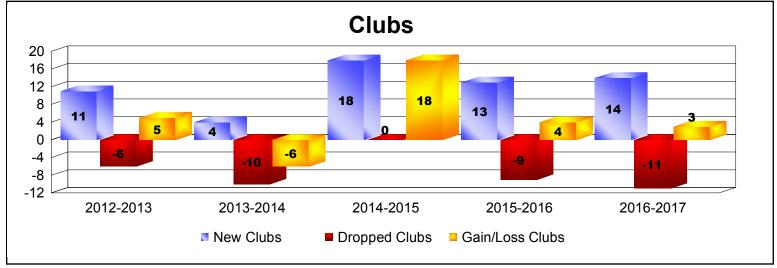
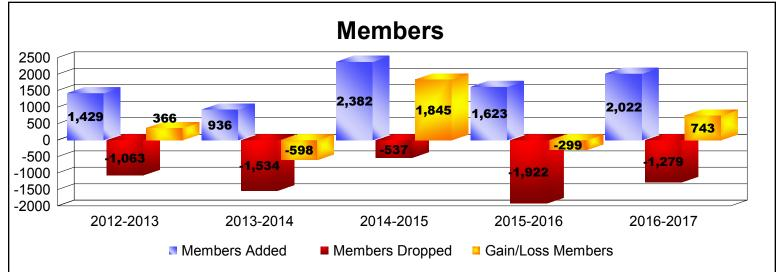
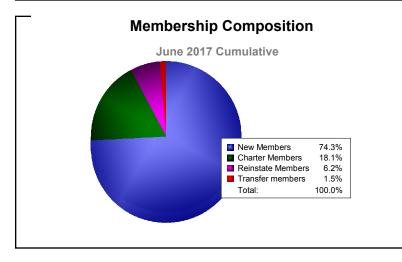
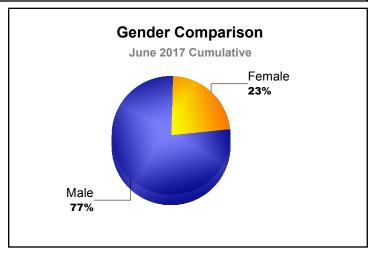
District 324B3 As of June 2017 Cumulative

| Year | New Clubs | Dropped Clubs | Gain/ Loss Clubs | New Members | Charter Members | Reinstate Members | Transfer Members | Total Member Added | Total Members Dropped | Gain/ Loss Members |
|-----------|--------------|------------------|------------------------|----------------|--------------------|----------------------|---------------------|--------------------------|-----------------------------|--------------------------|
| 2012-2013 | 11 | -6 | 5 | 911 | 338 | 166 | 14 | 1429 | -1063 | 366 |
| 2013-2014 | 4 | -10 | -6 | 594 | 181 | 148 | 13 | 936 | -1534 | -598 |
| 2014-2015 | 18 | 0 | 18 | 1587 | 579 | 183 | 33 | 2382 | -537 | 1845 |
| 2015-2016 | 13 | -9 | 4 | 991 | 436 | 150 | 46 | 1623 | -1922 | -299 |
| 2016-2017 | 14 | -11 | 3 | 1502 | 365 | 125 | 30 | 2022 | -1279 | 743 |
| Average | 12 | -7 | 5 | 1117 | 380 | 154 | 27 | 1678 | -1267 | 411 |









MBR0065 Page 1 of 1 7/21/2017 12:50:26PM